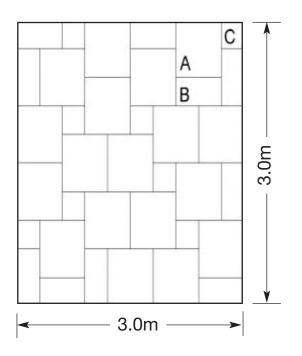


Paving Direct Laying Patterns

9.0m² Fairford Contractor Pack



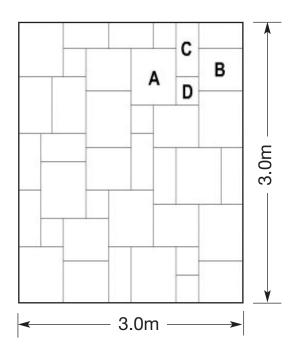
Total coverage per pack 9.0m² when laid with 7 - 14mm joints (10mm average).

 $A = 18 \text{ No. } 600 \times 600$

 $B = 10 \text{ No. } 600 \times 300$

 $C = 08 \text{ No. } 300 \times 300$

9m² Tanners Mill Contractor Pack



Total coverage per pack 9.0m² when laid with 7 - 14mm joints (10mm average).

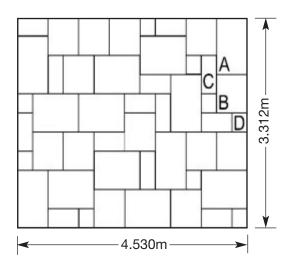
 $A = 10 \text{ No. } 600 \times 600$

 $B = 10 \text{ No. } 600 \times 450$

 $C = 12 \text{ No. } 600 \times 300$

 $D = 08 \text{ No. } 300 \times 300$

15m² Limestone Sawn Contractor Pack



Total coverage per pack 15m² when laid with 8 - 16mm joints (10mm average).

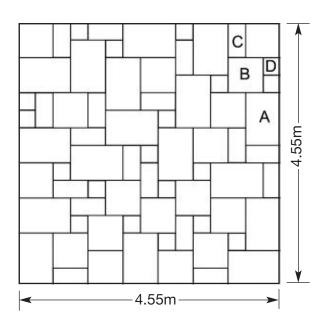
 $A = 13 \text{ No. } 900 \times 600$

 $B = 13 \text{ No. } 600 \times 600$

 $C = 13 \text{ No. } 600 \times 290$

 $D = 09 \text{ No. } 290 \times 290$

20.7m² Sandstone Contractor Pack



Total coverage per pack 20.7m² when laid with 8 - 14mm joints (10mm average).

 $A = 17 \text{ No. } 900 \times 600$

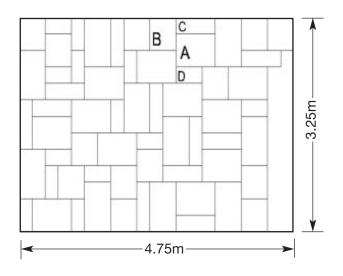
 $B = 17 \text{ No. } 600 \times 600$

C = 18 No. 900x290

 $D = 19 \text{ No. } 290 \times 290$



15m² Piazza & Regal Contractor Pack



Total coverage per pack 15.75m² when laid with 8 - 16mm joints (10mm average).

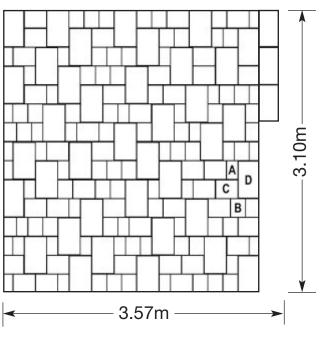
 $A = 22 \text{ No. } 750 \times 500$

 $B = 14 \text{ No. } 500 \times 500$

 $C = 12 \text{ No. } 750 \times 250$

D = 14 No. 500x250

11.47m² Tudor Cobbles Contractor Pack



Total coverage per pack 11.47m² when laid with 7 - 14mm joints (10mm average).

 $A = 41 \text{ No. } 200 \times 150$

 $B = 57 \text{ No. } 200 \times 200$

C = 38 No. 300 x 200

 $D = 41 \text{ No. } 400 \times 400$



Info@pavingdirect.com